

2016 Blue Planet Prize

パバン・シュクデフ氏 講演スライド集

未来を垣間見る " 持続可能性 " の検証

Mr. Pavan Sukhdev Slides for the Lecture

Measuring Sustainability

Glimpses of the Future





Pavan Sukhdev

Founder-CEO, GIST Advisory
& Goodwill Ambassador for UN Environment

17th November 2016



Measuring Sustainability Glimpses of the Future

- Context: Sustainable Development Goals, 2030
- Measuring Sustainability for a Nation's Economy
- Measuring Sustainability for Agri-Food Systems
- Measuring Sustainability for a Corporation



- Context: Sustainable Development Goals, 2030
- Measuring Sustainability for a Nation's Economy
- Measuring Sustainability for Agri-Food Systems
- Measuring Sustainability for a Corporation



What is the Structure for SDG's?

"Development" = "Improving Well Being for All"







































- Structure: How do SDG's relate to each other?
- **❖** In what sequence, and why, should SDG's be implemented?



What is the Structure for SDG's?

"Development" = "Improving Well Being for All"



Source: From J. Rockström/ P. Sukhdev presentation to EAT Forum, Stockholm, 2016
URL: http://www.stockholmresilience.org/research/research-news/2016-06-21-looking-back-at-2016-eat-stockholm-food-forum.html



A Thinking Framework for SDG's

"Development" = "Improving Well Being for All"

- Improving in Four Dimensions of Wealth ("Capital")
 - Human Capital: Citizens Health; Education; Skills
 - Social Capital: Norms & Customs; Law & Order; Taxation systems
 - Physical Capital: Energy; built infrastructure; patents; finance
 - Natural Capital: Ecological infrastructure; Resource scarcities



- Context: Sustainable Development Goals, 2030
- Measuring Sustainability for a Nation's Economy
- Measuring Sustainability for Agri-Food Systems
- Measuring Sustainability for a Corporation



Dimensions of Wealth

advisory							
Ownership Capital Classes	Physical Capital	Human Capital	Natural Capital	Social Capital			
Private Ownership:	FactoriesSecuritiesSoftwarePatents	HealthEducationJob Skills	MinesFieldsPrivateForests				
('Private Goods')	Market desigCivil & Crimir	Social Capital					
Community Ownership: ('Club Goods')	Community CentresCommunity Schools	Traditional Community Knowledge	Community ForestsGrazing Commons				
,	Community r	Social Capital					
Public Ownership: ('Public Goods')	RoadsBridgesPublic Hospitals	Public DatabasesNon-patent Knowledge	 High Seas Fisheries National Parks/ Forests 				
	ConstitutionsSocial equity	Social Capital					



"Inclusive Wealth": a True Balance Sheet of Nations

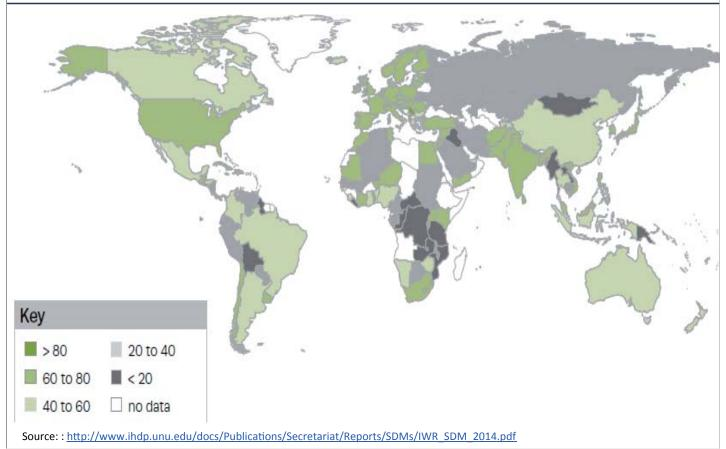


The UN ("Inclusive Wealth Report, 2014") calculates human capital based on average years of schooling, workers wages, and the number of years they can expect to work before they retire (or die)¹.

Sources: ¹Inclusive Wealth Report 2014 URL: http://www.ihdp.unu.edu/docs/Publications/Secretariat/Reports/SDMs/IWR_SDM_20149pdf Chart from: http://www.economist.com/node/21557732



Percentage of Human Capital in Nations' Wealth





- Context: Sustainable Development Goals, 2030
- Measuring Sustainability for a Nation's Economy
- Measuring Sustainability for Agri-Food Systems
- Measuring Sustainability for a Corporation



TEEB for Agriculture & Food

The visible flows of agriculture

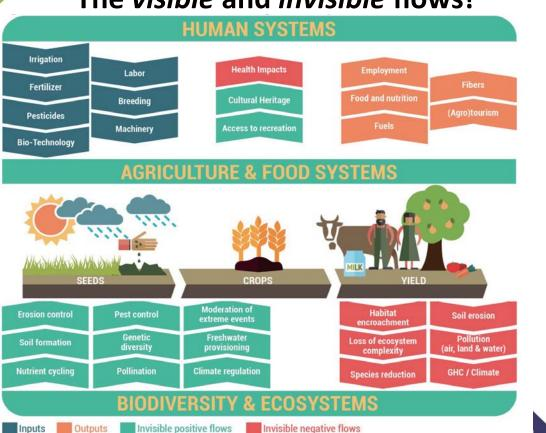


teebweb.org teeb.agfood@unep.org



TEEB for Agriculture & Food

The visible and invisible flows!



Source: http://img.teebweb.org/wp-content/uploads/2016/01/TEEBAgFood_Interim_Report_2015_web.pdf_ teep.agrood@unep.org



TEEB for Agriculture & Food Why has TEEBAgriFood proposed a Comprehensive Valuation Framework?

"VALUE- ADDITION"	Production			
Value Chain Stages Visible & Invisible Flows	Natural Land- scape	Infra & Mfg	Farm	
<u>Captured in SNA</u> (Profits, Wages, Taxes - Subsidies, etc)		The narrow field of view of "per hectare productivity"		

The narrow field of view of "per hectare productivity"...

> teebweb.org teeb.agfood@unep.org



TEEB for Agriculture & Food Why has TEEBAgriFood proposed a Comprehensive Valuation Framework?

"VALUE- ADDITION"	Production		Processing & Distribution			Consumption		
Value Chain Stages Visible & Invisible Flows	Natural Land- scape	Infra & Mfg	Farm	Wholesale	F&B	Retail	Industry/ Household/ Hospitality	Waste Mngmt
<u>Captured in SNA</u> (Profits, Wages, Taxes - Subsidies, etc)		The narrow field of view of "per hectare productivity"						
Provisioning Services (Materials, Energy, etc)								
Regulation & Maintenance (Soil, Water, Habitat, etc)								
Cultural (lifestyle, heritage)								
Health (Nutrition, Diseases, Antibiotic Resistance, etc)								
Pollution (Nitrates, Pesticides, Heavy metals, etc)								
Emissions (CO ₂ ; CH ₄ ; etc)								
Social Values (food security; gender equity; etc)								
Risks & Uncertainties (Resilience; Health; etc)								



TEEB for Agriculture & Food

Applications of a Universal "Valuation Framework"

(i) Business **Analysis** Product X VS **Product Y**

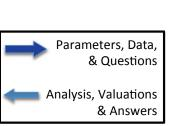
(ii) Typology **Comparison** System A VS System B

(iii) Policy **Evaluation** Policy Scenario 1 Policy Scenario 2

(iv) National Accounting

Unadjusted GDP VS Environmentally Adjusted GDP

Valuation Framework



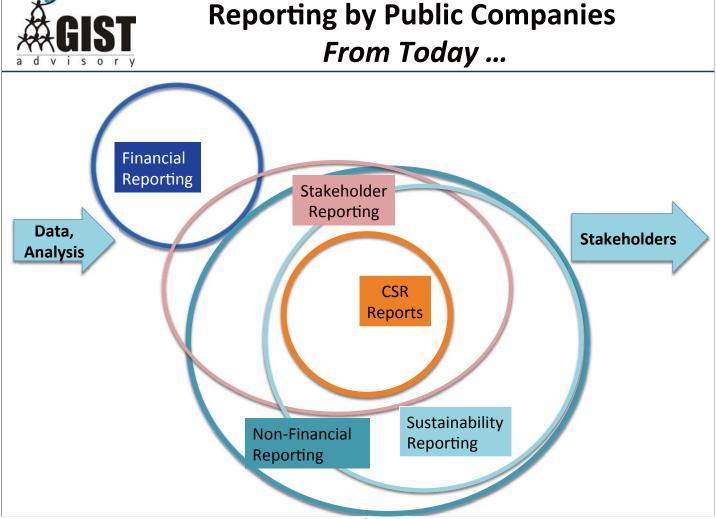


teebweb.org teeb.agfood@unep.org

Source: http://img.teebweb.org/wp-content/uploads/2016/01/TEEBAgFood Interim Report 2015 web.pdf

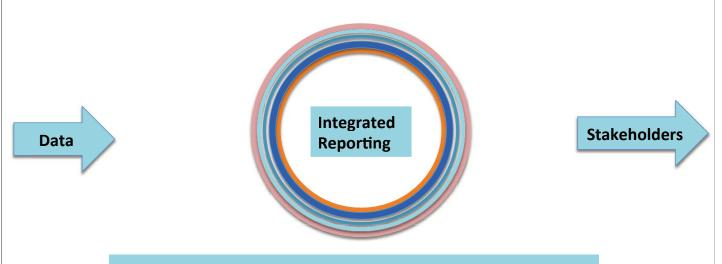


- Context: Sustainable Development Goals, 2030
- Measuring Sustainability for a Nation's Economy
- Measuring Sustainability for Agri-Food Systems
- Measuring Sustainability for a Corporation





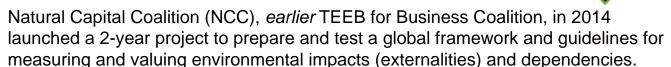
Reporting by Public Companies ... To The Future We Want!



- Sustainability Considerations are Integrated into Reporting
- Sustainability in terms of dimensions of wealth, hence capitals
- Sustainable Development Goals:
 - Productivity, Equitable Access, Security of capital classes
 - Four Capitals : Physical, Human, Natural, Social

The Economics of Ecosystems & Biodiversity

Natural Capital Protocol

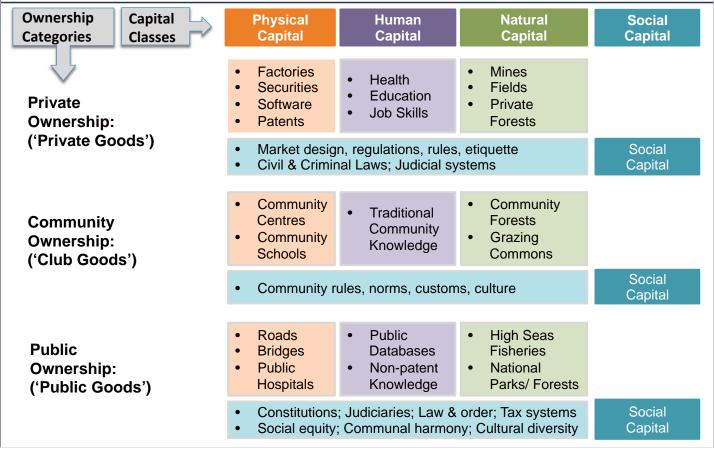


Work-streams Global natural capital valuation Lot www.naturalcapitalcoalition.org framework ('Protocol') @NatCapitalCoalition Sectoral valuation guidance for Lot **Food & Beverage** NATURAL CAPITAL PROTOCOL Setting the industry standard for natural capital Sectoral valuation guidance for Lot **Apparels** 'Protocol' Pilot Tests with Lot projects across many sectors

These work-streams were coordinated by to two groups of experts led respectively by **WBCSD** and by **IUCN**

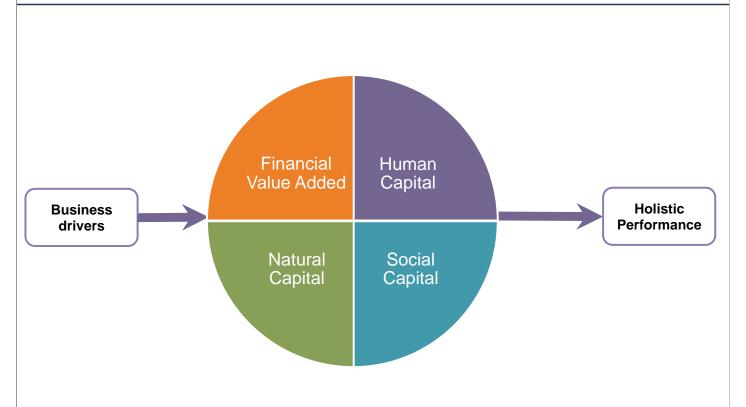


Dimensions of Wealth



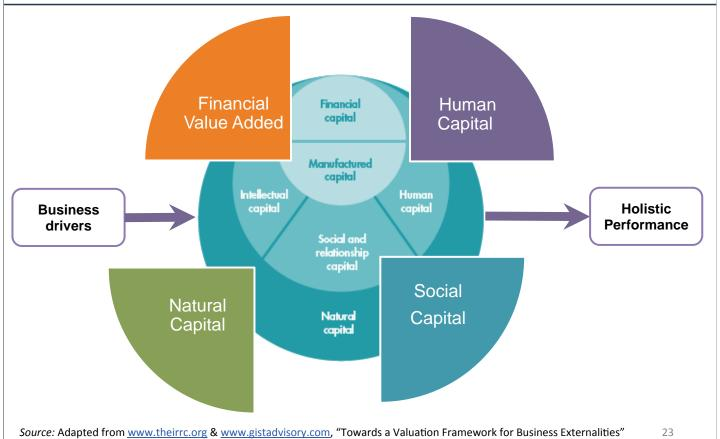


IIRC vs GIST Categorization of Capitals



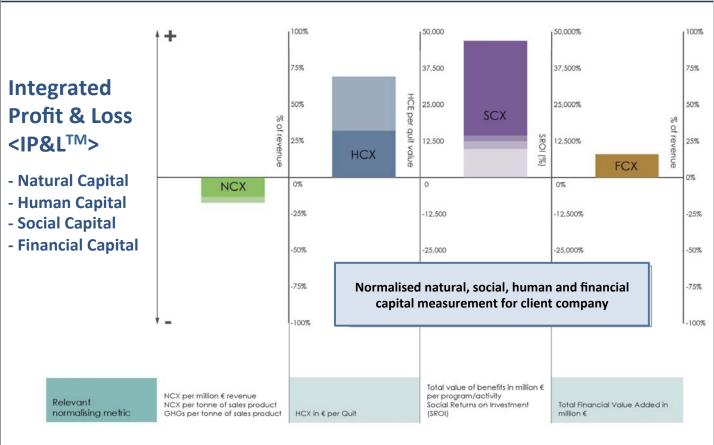


IIRC vs GIST Categorization of Capitals





Response: Economic Valuation of Stakeholder Impacts





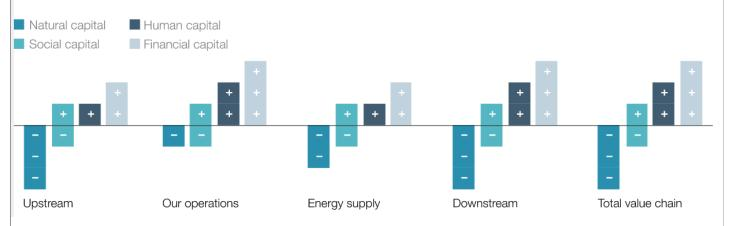
Valuation in Practice: AkzoNobel 4D-P&L



AkzoNobel (AN) wanted to develop an understanding of how their business impacts the environment, people and society at large. Understanding these aspects better – and attaching a monetary value to them – will enable them to identify possible improvements and ultimately increase business value.

The pilot study of AN's Pulp and Performance Chemicals business in Brazil looked at their environmental, human, social and financial impact. By measuring these four dimensions across the whole value chain, they were able to identify where they can improve. This will enable them to make better decisions by reducing the negatives and building on the positives.

Monetized impact across the whole value chain (indicative¹)



Source: http://report.akzonobel.com/2014/ar/case-studies/sustainable-business/measuring-our-impact-in-4d.html



Integrated Reporting in Practice AMATA: *Incorporating Externalities*



AMATA

A Brazilian forestry and forest products company that promotes the use of low-impact forestry techniques.



Structure of the report

About the Company

History | Employees | Governance | Assets Development | 2015 Updates

Operations

Objective + Learning + 2015 Milestones + Challenges; by region of operation

Integrated Analysis of Externalities

Natural Capital | Social Capital | Human Capital | Financial Capital

More Results

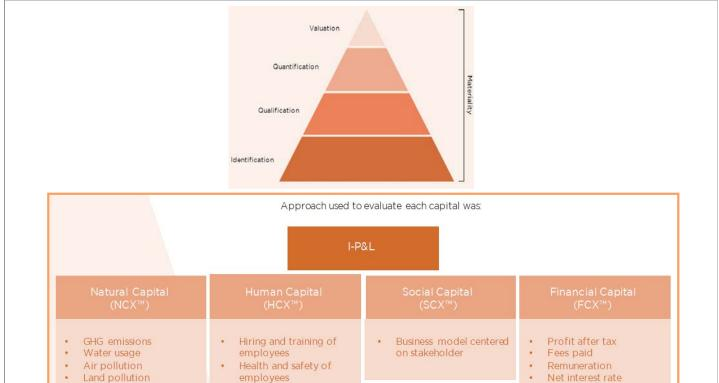
Further Sustainability Indicators | Financial Statements | GRI G4 Compliance | Acknowledgements

Source: www.amatabrasil.com.br/arquivos/integratedannualreportamata2015 EN.pdf



AMATA <IP<M> 2015 **All Capital Classes**







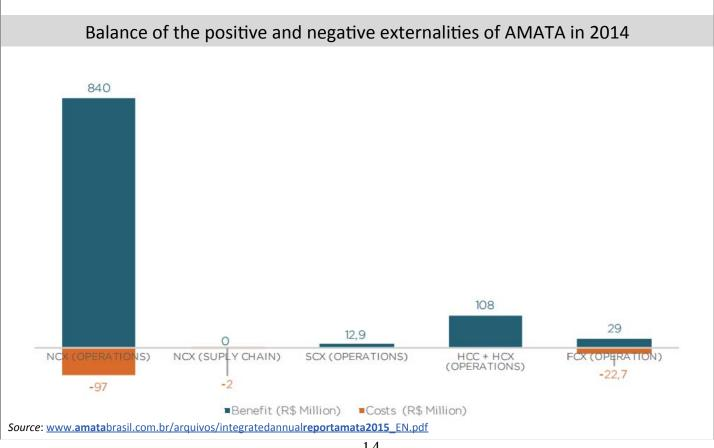
Waste production

Water pollution Ecosystem services

AMATA < IP&LTM> 2015



Net rental fee Depreciation







Thank You!

www.gistadvisory.com

Pavan Sukhdev

Founder-CEO, GIST Advisory
& Goodwill Ambassador fr UN Environment



